

GUDEBOOK FOR INTERNATIONAL STUDENTS 2022





留学生ガイドブック

国際交流チーム



Dear International Students

This International Student Guidebook offers necessary information about the life of international students on Mie University Campus.

Read it carefully, follow the university rules, and do your best to achieve the purpose of your study abroad.



Guidebook for International Students

INDEX

I. Categories of International Students
II. Steps after Arrival in Japan2
1. Admission procedures
(1) Documents to be submitted by all non-regular students
(2) Documents to be submitted by dormitory residents2
2. Opening a bank account account 2
3. Student Email System
4. Safety confirmation system (ANPIC)
5. Subscription to disaster information email service 4
III. University Life 5
1. Annual schedule
(1) The academic year5
(2) The daily schedule5
2. Administration and services
(1) Administrative offices······6
(2) Issuance of certificates······7
3. Important confirmation and procedures
(1) Confirming enrollment ······8
(2) Relocating, changing phone number, or obtaining a new phone8
(3) Dropping out, changing period of study, taking a leave of absence, or
returning to university8
(4) Temporary leaving Japan8
(5) Bicycle registration9-11
4. Tuition fee and scholarships
(1) Payment of tuition11
(2) Tuition exemption
(3) Scholarships for international students

5.	Ac	ad	emi	ic	life					••••				·· 1	2
----	----	----	-----	----	------	--	--	--	--	------	--	--	--	------	---

(1) Academic advisor ·····	··12
(2) Advisors in the Center for International Education and Research	··12
(3) Tutor ·····	13
(4) International Student Association	13
(5) Programs for international students	13
(6) Class suspension ·····	13
(7) Information system	14
6. Facilities and services in university	15
(1) Internet service	15
(2) University Library	15
(3) Center for Physical and Mental Health	…15
(4) Center for Student Counseling	·· 15
(5) Center for Students with Disabilities	·· 16
IV. Accommodation	17
1. Student dormitories	17
2. Apartments	17
3. Comprehensive renter's insurance for internation	al students
3. Comprehensive renter's insurance for internation	
•	18
-	·· 18 ·· 18
4. Moving out	·· 18 ·· 18 ·· 18
4. Moving out 5. How to dispose of trash	·· 18 ·· 18 ·· 18 ·· 19
 4. Moving out 5. How to dispose of trash V. Insurance and Medical Services 	·· 18 ·· 18 ·· 18 ·· 19 ·· 19
 4. Moving out 5. How to dispose of trash V. Insurance and Medical Services 1. Insurance (1) National health insurance 	·· 18 ·· 18 ·· 18 ·· 19 ·· 19 ·· 19
4. Moving out 5. How to dispose of trash V. Insurance and Medical Services 1. Insurance	·· 18 ·· 18 ·· 18 ·· 19 ·· 19 ·· 19 ·· 19
4. Moving out 5. How to dispose of trash V. Insurance and Medical Services 1. Insurance (1) National health insurance (2) Damage & accident insurance for students (学研究)	 18 18 18 19 19 19 19 19 19 19 19 19
 4. Moving out 5. How to dispose of trash V. Insurance and Medical Services 1. Insurance (1) National health insurance (2) Damage & accident insurance for students (学研究) (3) Liability insurance for students (学研究) 	 18 18 18 19 19 19 19 19 19 19 19 19 20
 4. Moving out 5. How to dispose of trash V. Insurance and Medical Services 1. Insurance (1) National health insurance (2) Damage & accident insurance for students (学研愛) (3) Liability insurance for students (学研題) 2. Emergency medical services 	 18 18 18 19 19 19 19 19 19 19 19 20 20


(1) Fire department ·······21	
(2) Police	
4. Preparation for earthquakes	
VI. Visa 23	
1. Extension of period of stay and change of status of resider	ıce
(1) Immigration bureau·····23-24	
(2) Permission for activity besides study24	
(3) Other applications25	
25 2. Re-entry to Japan	
3. Residence card 26	
VI. Returning to Home Country	
1. Moving-out procedures 27	
(1) If living in an apartment	
(2) If living in dormitory27	
28 2. Procedures at city hall	
(1) Submit notification of moving out	
(2) Cancel national health insurance	
3. Closing your bank account 28	
4. Other procedures to be followed 28	
5. Returning your residence card	
VII. Security Trade Control	



I. Categories of International Students

Regular Students (*Seiki-sei*) Students who enroll in the faculties or graduate school with the purpose of earning degrees (bachelor's degree, master's degree, or doctorate degree) are considered to be regular students.

Non-Regular Students (*Hi-seiki-sei*) Non-regular students are those whose purposes are not to earn degrees. Research students, special auditing students(exchange students), special research students (exchange students), non-degree students, international teacher-training students, and international students of Japanese studies are considered to be non-regular students.



II. Steps after Arrival in Japan

1. Admission procedures

Submit the following to the International Relations Office as soon as possible after your arrival

(1) Documents to be submitted by all non-regular

students

- 1. International Student Record (Appendix P. 1-2)
- 2. Permission to Process Personal Data (Appendix P. 3-9)
- 3. Pledge for security trade control(Appendix P.11-12)

(2) Documents to be submitted by dormitory residents

*****Except students who live in Women's Dormitory for International Students

- Notification of arrival at foreign students' house and statement of intention to comply with house regulations (Appendix P. 13)
- 2. Report on the condition of facilities and equipment (Appendix P. 15-21)

2. Opening a bank account

Scholarship recipients are required to open a bank account to receive their scholarship. It's not mandatory for others, although having your own account is useful for automatic payment of utility bills and for receiving payments from part-time jobs.

What to take

Residence card (with your new address), passport, Personal seal (*hanko*) if you have one, Student ID (gakusei sho) We recommend the banks below.

 \star Your tutor can help if you feel nervous about using Japanese.

Bank name	Branch	Address
Hyakugo Bank(百五銀行)	Tsu-Eki Mae Branch	Hadokoro-cho 375, Tsu City
	Note: Kurima Branch does	
	not offer an account-	
	opening service	
Sanjyusan Bank	Mie Daigaku Mae Branch	Higashinouchi 1661-3,
(三十三銀行)		Kurimamachiya-cho, Tsu City
Japan Post Holdings (郵便局)	Mie Daigaku Nai Branch	Edobashi 2-174, Tsu City
	(Located on 1st floor of	
	Mie University Hospital)	
Sanjyusan Bank	Tsu Branch	Daimon 34-12, Tsu City
(三十三銀行)		

3. Student Email System

For student e-mail, we use the Gmail function of "Mie University G Suite" with Google's G Suite

(old Google Apps).

In addition to the Gmail function, you can use other functions (calendar, document, drive etc.).

Email Address: Student ID number@m.mie-u.ac.jp

[How to set up an email account]

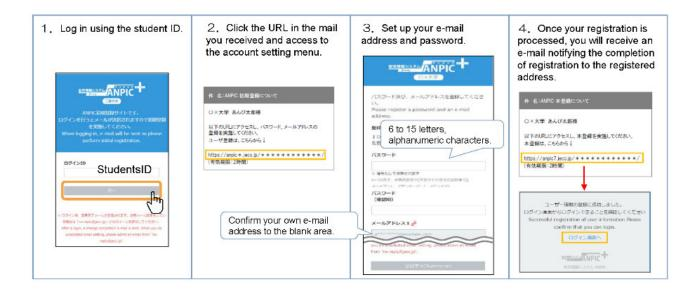
https://www.cc.mie-u.ac.jp/cc/student_mail_e.html



4. Safety confirmation system (ANPIC)

In order to confirm your safety if a disaster such as a massive earthquake should occur, register your email address on the ANPIC safety confirmation system. Use your student ID as your ID for this system.

Scan the QR code for registration



5. Subscription to disaster information email service

Tsu city hall can send you the latest disaster information including evacuation areas when a disaster or hazard is anticipated.

How to subscribe: You can choose either to scan the QR code below, to register

automatically by sending a blank email to eng@tsumail.jp, or to access the website

(http://tsumail.jp/).



III. University Life

1. Annual schedule

(1) The academic year

Our academic year extends from April 1st to March 31st of the following year and it is divided into two semesters, as shown below.

First semester : Classes begin April 1st and end September 30th.

Second semester : Classes begin October 1st and end March 31st of the following year.

(2) The daily schedule

Block 1 (periods 1-2)	8 : 50-10 : 20
Block 2 (periods 3-4)	10:30-12:00
Lunch break	12 : 00-13 : 00
Block 3 (periods 5-6)	13 : 00-14 : 30
Block 4 (periods 7-8)	14 : 40-16 : 10
Block 5 (periods 9-10)	16 : 20-17 : 50
Block 6 (periods 11-12)	18 : 00-19 : 30



2. Administration and services

(1) Administrative offices Opening Hours 8:30-17:15

Office Name	Location	Phone	Responsibilities
		Number	
International Relations Office,	Integrated	059-231	 Government-sponsored international
International Affairs	Research Building ${\ensuremath{\mathbb I}}$,	-9057/	students
and	2nd Floor	9688	 Acceptance and dispatch of
Information Department			international students for short periods
			 Scholarships and visas
			 International dormitories
		059-231	 Course information and inquiries
		-9721	relating to the International Education
			and Research Center
Educational Affairs Office,	Integrated	059-231	 Academic transcripts and
Student Affairs	Research Building ${\ensuremath{\mathbb I}}$,	-9712	certifications
Department	1st Floor		• Student cards
Student Support Office,	Integrated	059-231	Tuition exemption
Student Affairs	Research Building ${\ensuremath{\mathbb I}}$,	-9060	 Dormitory for Women's Dormitory for
Department	1st Floor		International Students
Career Support Office,	Integrated	059-231	 Guidance about job hunting
Student Affairs	Research Buildling ${\ensuremath{\mathrm{II}}}$,	-5396	 Job information
Department	1st Floor		 Consultation for job hunting
Student Affairs Section,	Faculty of	059-231	 Course registrations, transcripts,
Faculty of	Humanities, Law and	-9197	taking a leave of absence, or
Humanities,	Economics		dropping out for students of this
Law and Economics	1st Floor		faculty
Student Affairs Section,	Faculty of	059-231	 Course registrations, transcripts,
Faculty of Education	Education,	-9319	taking a leave of absence, or
	1st Floor		dropping out for students of this
			faculty
Student Affairs Section,	Advanced Medical	059-231	 Course registrations, transcripts,
School of Medicine	Science Education	-5424	taking a leave of absence, or
and Nursing	Research Building,		dropping out for students of this
	1st Floor		faculty
Student Affairs Section,	aculty of Engineering,	059-231	• Course registrations, transcripts,
Faculty of	Administration	-9469	taking a leave of absence, or
Engineering	Office, 1st Floor		dropping out for students of this
			faculty

Student Affairs Section, Faculty of Bioresources	Faculty of Bioresources, 1st Floor	059-231 -9631	• Course registrations, transcripts, taking a leave of absence, or dropping out for students of this faculty
Student Affairs Section, Graduate School of Regional Innovation Studies	Research and development Institutes for Regional Innovation Building D 1st Floor	059-231 -9632	• Course registrations, transcripts, taking a leave of absence, or dropping out for students of this faculty

(2) Issuance of certificates

(1) Student ID (gakusei sho)

You will be given a student ID once you start at Mie University and it should be carried with you all the time. ID is necessary when you use facilities such as the Center for Information Technologies and Networks and the University Library.

(2) Certificates that can be issued by automatic certificate issuance machines (Only for regular students)

Certificate Type
Student Commuter Certificate
Certificate of Enrollment
Graduation Certificate (Diploma)
Course Completion Certificate
Health Certificate (健東診断書)
Academic Transcript
Certificate of Prospective Graduation
Certificate of Prospective Course Completion
Student Passenger Fares Discount Certificate (学割)

Note: Ask at the Educational Affairs Office in the Student Affairs Department if you need a certificate in English. Certificates usually take about a week to issue.

Ask at the International Relations Office if you are a non-regular student. Certificates usually take 3 days to issue.

(3) Other Certificates

Certificates		Office Name
	ceipt of Monbukagakusho Scholarship onsored by the Japanese government)	International Relations Office
Course Credit Ac	cquisition Record	Each faculty
Certificate of Rec	ceipt of University Scholarship	International Relations Office

3. Important confirmation and procedures

(1) Confirming enrollment

All international students are required to confirm their continued enrollment at the university between the 1st and 10th of every month at the International Relations Office. Make sure to bring your ID.

Students who have not confirmed their enrollment for 3 months in a row will be reported as missing person to Nagoya Regional Immigration Bureau and the Ministry of Education, Culture, Sports, Science and Technology. In addition, students may not be able to receive scholarship payments without confirmation of continued enrollment.

(2) Relocating, changing phone number

Don't forget to notify both the International Relations Office and each faculty that you belong to.

(3) Dropping out, changing period of study, taking a leave of absence, or returning to university

Consult with your academic advisor first. Afterwards, if you are a regular student, let each faculty that you belong to know. If you are a non-regular student, notify the International Relations Office. There are several procedures to follow.

(4) Temporary leaving Japan

Make sure to hand in the forms below before leaving Japan temporarily.

1. Overseas travel Notification (海外渡航届)

Please fill out the form on the website of Center of International Education and Research

https://www.mie-u.ac.jp/international/abroad/overseastravelnotification/

2. Notification of staying out, travel or temporary home visit

(applies only to students living in an international student house or dormitory)

Submit to International Relations Office.

(5) Bicycles registration

(1) If you buy a bicycle

- 1. Register for a theft-prevention serial number at the store where you buy the bicycle.
- 2. Notify your faculty and get a special Mie University sticker from them.
- 3. In addition, if you are a resident of an international student house or dormitory, the International Relations Office will give you another sticker.

(2) If you give your bicycle to somebody else

- 1. Give them the theft-prevention serial number card as well as your bicycle.
- 2. If you have lost the card, make your own written agreement that proves you gave your bicycle to them.

Note: Make sure to write the address used when you registered for the theft-prevention serial number.

(3) If you get a bicycle from somebody else

1. Change the name of owner of the theft-prevention serial number at the bicycle shop.

	(1) Bicycle
	(2) Your visa or passport
What to take	(3) Either the theft-prevention serial number card or the written agreement
	that proves someone gave their bicycle to you
	(4) Registration fee (600 yen)

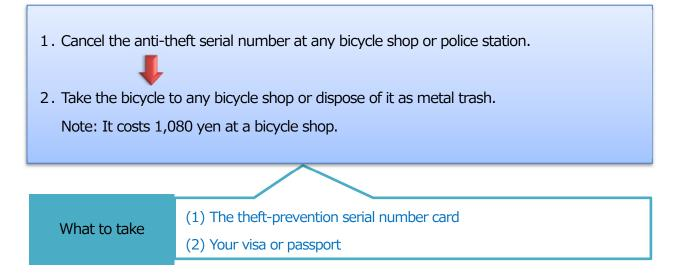
- 2. Get a Mie university sticker.
 - (1) Notify your faculty and get a Mie University sticker from them.
 - (2) In addition, if you are a resident of an international student house or dormitory, the International Relations Office will give you another sticker.

NOTE

The information of the previous owner ((i) bicycle frame number; (ii) theftprevention serial number; (iii) registered name/address/phone number)) is necessary to re-register.

If you use a bicycle that belongs to somebody else, you might get in trouble because police would suspect you had stolen it.

(4) If you no longer use a bicycle and want to dispose of it



(5) If your bicycle is stolen

- 1. Report the theft to the police.
- 2. Follow the procedure in "(1) If you buy a bicycle" above.

(6) Abandoned Bicycles

Do not take any bicycles abandoned around stations or on the street, even if they seem usable enough. You might be regarded as a bicycle thief and get in trouble with the police since all bicycles in Japan have their own number connected with the owner.

4. Tuition fee and scholarships

(1) Payment of tuition

Place where you can make payments: Financial Affairs Office, Accounting Department (財務部路理チーム)

Student type	Entrance fee	Per-semester tuition fees
	(one-time fee)	(payable in April and October)
Undergraduate students	282,000 yen	267,900 yen
Master's or doctoral students	282,000 yen	267,900 yen
In first semester		
Master's or doctoral students	282,000 yen	260,400 yen
In second semester		
Research students	84,600 yen	173,400 yen

Notes:

- There are several steps you need to take if you decide to drop out or take a leave of absence. If you don't follow these steps, you will have to pay the tuition fee even if you don't take any classes.
- Only international exchange students and Monbukagakusho Scholarship students (sponsored by the Japanese government) do not need to pay either the entrance or tuition fees.

(2) Tuition exemption

International students who have difficulty in paying tuition can apply for exemption. You may be exempted from all or half of the tuition costs if you are eligible after screening. Apply at the International Relations Office. Non-regular students (research students and non-degree students) are not eligible.

☆ When to applyFirst semester : AprilSecond semester : October

(3) Scholarships for international students

We will inform international students about scholarship opportunities by a post and email every time we get information, so keep an eye out. Feel free to ask at the International Relations Office if you have inquiries.

5. Academic life

Keep in mind that you are at Mie University as an international student to pursue your dreams. Many services are available whenever you need help regarding your academic study or daily life. Here are some of the sources of information you may need.

(1) Academic advisor

Contact your academic advisor first if you feel worried or need advice about your academic study, research, etc. Keep in touch with them all the time.

(2) Advisors in the Center for International Education and Research

The center's advisors can help to solve your problems regarding your study or daily life. Do not hesitate to visit Integrated Research Building II.

(3) Tutor programs for Japanese Study

If you need help learning Japanese we can offer a tutor , a Japanese student volunteer, who can offer support. A tutor is available for the first half of the year in order to make your life easier. A tutor would be assigned under the consideration of the level of Code of conduct for preventing infection from COVID-19. Inquire at the Center for International Education and Research for details.

(4) International Student Association (留学生会).

This association was established with the aim of enhancing the relationship between international and Japanese students, improving the environment and support for international students through regular meetings with the International Relations Office, and providing beneficial information. It consists of 7 small groups and each group has a representative.

(5) Programs for international students • · · · ·

Most classes except for some lectures and training are provided in Japanese. Classes on Japanese language, contemporary Japanese society, and intercultural communication are offered by the International Education and Research Center. You can attend these classes to make your life in Japan more fulfilled and successful! If you are interested, take the placement exam in advance (offered in April and September) and register for your class by the deadline.

Japanese classes for regular students

There are some classes for regular students that are regarded as general education credits. Contact the International Relations Office for more information.

(6) Class suspension

If an emergency alert or warning is issued

Classes including regular exams will be suspended when the alert or warning of emergency, storm, snow storm or tsunami in Ise gulf is issued in the northern or central areas of Mie prefecture. Follow the instructions below when these alerts are cancelled.

- The alert is still on at 6 AM… The morning classes are cancelled.
- The alert is still on at 10 AM… The afternoon classes are cancelled.


(7)Information system

We use the mobile information system on the internet called MMIS to inform students about class suspension or changes of schedule. Check MMIS for updates every day. In the event of an emergency, we might use email or phone. If you change your email or phone number, do not forget to notify the International Relations Office.

information guidance Mobile system (MMIS)







6. Facilities and services in university

You can access the Internet using wireles LAN on the campus of Mie University. An unified account (統一アカウント) is required to connect to this service.

How to connect

Please refer to the web page of Center for Information Technology and Networks. For English URL https://www.cc.mie-u.ac.jp/index_e.html

(2) University Library

Opening hours may be changed due to preventing infection from COVID-19.

Note: Check website for the details

[URL] http://www.lib.mie-u.ac.jp/

You need your Student ID card to enter.





(3) Center for Physical and Mental Health (Integrated Research Building II, 1st Floor)

Consultation with a doctor, a public health nurse, a nurse, or a psychologist about physical or mental issues is available.

See for more information on the website of Physical and Mental Health Center
[URL] http://www.lib.mie-u.ac.jp/health/



(4) Center for Student Counseling (Integrated Research Building II, 1st Floor)

If you have any problems in your daily life and cannot find out where to obtain advice, this is one of the options.

*See for more information on the website of Center for Student Counselling [URL] http://www.lib.mie-u.ac.jp/consultation/index.html



If you encounter difficulties relating to your physical or mental disabilities, this center can provide support.

[URL] http://www.lib.mie-u.ac.jp/life/supportstudents/index.h







IV. Accommodation

1. Student dormitories

There are 3 dormitories for international students. Tenants are selected based on the university's rules.

がいこくじんりゅうがくせいかいかん 外国人留学生会館 (Foreign Students' House)	8,500-15,500yen/month	〒514-010 津市栗間町屋町561番地 Kurimamachiya-cho 561, Tsu City
がいこくじんりゅうがくせい 外国人留学生 (Foreign Students' Dormitory)	12,600–30,000 yen/month	〒514-000 津市江戸橋3丁目1番地 Edobashi 3-1, Tsu City
こくさいじょしがくせいきしゅくしゃ 国際女子学生寄宿舎 (Women's Dormitory for International Students)	5,900 yen/month	〒514-0001 津市江戸橋2丁目174番地 Edobashi 2-174, Tsu City

Do not hesitate to ask the International Relations Office for more information.





- (1) Exterior of Foreign Students' Dormitory
- (2) Shared kitchen of (1)
- (3) Shared dining room of (1)
- (4) Interior of Women's Dormitory for International

Students

2. Apartments

A deposit and key money (about double the cost of monthly rent) are generally required to rent an apartment. If you want to find an apartment, inquire at the University Co-op Office first. Keeping in touch with your landlord is the key to getting along with them.

3. Comprehensive renter's insurance for international students

If you need a guarantor in order to rent an apartment, Mie University will act as your guarantor at a cost of 4,000 yen/year or 8,000 yen/2 years. Ask at the International Relations Office for more information.

4. Moving out

Make sure you have done everything on the following list when moving out of your apartment.

- (1) Tell your landlord and real estate agent about your moving out 2 or 3 months before you actually move out. Make sure you have paid all of the rent required.
- (2) Contact each company to stop all the utilities you use.

Electricity · · · Chubu Electric Power Company (中部電力)

 $\mathsf{Gas} \cdot \cdot \cdot \cdot \cdot \mathsf{The}$ gas company you use

Water $\cdot \cdot \cdot \cdot$ The waterworks bureau

- (3) Submit a notice of moving to a post office (郵便局) near your home.
- (4) Visit city hall to undertake some procedures.
- (5) Change the address that is registered for your National Health Insurance, bank, and cell phone.
- (6) Notify your International Relations Office and the faculty you belong to about your new address.
- (7) Make sure you have all your belongings and leave nothing behind when moving.

5. How to dispose of trash

The rules for disposing of trash depend on your city; each city has its own rules. Follow the schedule and rules the city government provides. You can access these from the city hall's website.

The schedule in Tsu City



V. Insurance and Medical Services

1. Insurance

(1) National health insurance

All international students must apply for national health insurance in Japan. Once you are insured, you pay only 30% of medical costs. Apply for it at the city hall for the city you live in.

(2) Damage & accident insurance for students (学研災) · · ·

This insurance covers unexpected accidents that might happen during lectures, experiments, some university activities, and even on the way to or from the university. How much payment you can receive depends on how great the damage or injury is. It costs only about 1,000 yen per year. Apply at the Student Affairs Office, Counter No. 2.

(3) Liability insurance for students (学研賠)

This provides insurance coverage for legal damages due to injuries to others or damage to someone else's property during classes, some university activities, or volunteering. This insurance is only offered together with the above 学研災 insurance. It costs about 500 yen a year. Apply at the Student Affairs Office, Counter No. 2. We strongly recommend that you apply for both 学研災 and 学研賠 insurance to provide a minimum level of protection so that you can enjoy a worry-free student life at Mie University.



2. Emergency medical services

(1) How to get information

Mie prefecture medical information website (医療ネットみえ)

\leftarrow \rightarrow \circlearrowright \textcircled{a}	qq.pref. mie.lg.jp /qq24/qqport/kenmintop		<i>iz</i>
三重県広城災害·救	急医療情報システム	文字の大きさ 標準 大きく より大きく	
🦕 医 🔬	療ネット 人、 入	╋ マイホーム登録	
	運営する、県民の皆核に県内の医療機関や薬局の紹介など、医療に関する役立つ情報を提供するサイト	検索時に基点となる場所(自宅や会社)を登録します。	
\mathbf{Q}^{+-}	na ert de merra		
	※地域・病院名や科目・症状などで該当する医療機関を検索	(でさま9。	
▲ 市内で麻し/	。(はしか)患者の発生がありました。詳細については、三重県ホームページをご確認ください。		
	救急医療情報ネット すぐ治療を受けたいとき	コールセンター 電話で案内を受けたいとき	
1		電話(果内を文切だいにさ	
救急車を呼ぶ	「ほどではないが、どうしてもすぐ治療を受けたいときに対応可能な医療機関	(病院・診療所・歯科)をリアルタイムで	
表示しています	す。夜間・休日などは、まずこちらでさがしてください。		
こどもの			
病気・ケ	う 急な病気 ケガ の病気・ケガ	歯科 女性のケア	
nta 4	診てもらえる医療機関をさがす	夜間応急診療所案内	

• Emergency medical information center for Mie prefecture

3 059-229-1199 (24 hours a day)

(2) Medical service at night and on holidays.



3. Emergency calls

Home phones, cell phones, and pay phones all work for emergency calls. When you use a pay phone, press the red button first, and then dial 119 or 110.

(1) Fire department Emergency call for ambulance or fire truck: 119 (free)

\sim Tips when you call \sim

- (1) Call 119 to reach the fire department. Identify which emergency service you require (ambulance or fire truck).
- (2) Speak clearly and provide the information they ask you for (a description of what is happening, the location, your name, address, and phone number).
- (3) If somebody is injured, let them know.
- (4) The ambulance or fire truck will come to the location sounding its siren. When you hear the siren, exit the building and catch their attention. Calling an ambulance or fire truck is free of charge.

(2) Police

• Emergency call relating to crime or traffic accident: 110 (free)

\sim Tips when you call \sim

- (1) Dial 110 to reach the police.
- (2) Speak clearly and provide the information they ask you for (a description of what is happening, the location, your name, address, and phone number).
- (3) If somebody is injured, let them know.

You must report any calls to the fire department or police to the International Relations Office. (20059-231-9688) Out of office hours, report to the security room near the main gate. (20059-231-9649)

4. Preparation for earthquakes

You may be surprised at how often earthquakes occur in Japan. Careful and correct preparation is the key to reducing risk. Make sure that furniture in your room is firmly fixed to the wall, your passport and valuables are kept safe so that you can find them easily, and you fully understand where to evacuate to. Keep the following steps in mind for when an earthquake takes place.

- (1) Turn off the stove and the main gas valve.
- (2) Open at least one door to provide an exit.
- (3) Stay away from windows so that you won't be hurt.
- (4) Shelter under a sturdy desk.
- (5) Put your shoes on if you need to go to a designated evacuation area.
- (6) Keep yourself informed using the TV and radio.

In case of a big earthquake, Mie University could be in danger of a tsunami. Move immediately to the highest possible location (4th floor or above) for your own safety.





VI. Visa

1. Extension of period of stay and change of status of residence

(1) Immigration bureau · · · · · ·

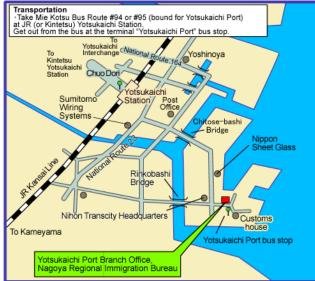
As a general rule, you yourself should apply to the immigration bureau and take the necessary steps when you plan to extend your stay or change your status. You can no longer stay in Japan if you fail to undertake the procedures before your visa is expired. Application is accepted 3 months before the expiration date.

 Nagoya Regional Immigration Bureau ☎ 052-559-2150

 Yokkaichi Branch Office, Nagoya Regional Immigration Bureau ☎ 0593-52-5695

 The Immigration Bureau of Japan website →





Documents required for extension of period of stay

Documents, etc. Required	Eligible	Where to Obtain Documents	
	Students		
Application for extension of period of	All	International Relations Office	
stay (designated form)	All		
	All	Automatic certificate issuance machine	
		(regular students)	
Certificate of enrollment		International Relations Office (non-	
		regular students)	
	Dogular		
Academic transcript	Regular	Automatic certificate issuance machine	
	students		
Proof of your research and results	Non-		
-	regular	International Relations Office	
(prepared by your academic advisor)	students		
Passport	All		
Residence card	All		
4,000 yen application fee			
	All		
	All		
stamp)			
Proof of finances to pay living		International Relations Office	
expenses and tuition in Japan	All	(For Certificate of Receipt of University	
(e.g., bank passbook or Certificate of		Scholarship)	
Receipt of University Scholarship)		Schold Ship)	
Other documents required by the	Relevant		
immigration bureau	individuals		

Hand in a copy of your new visa to the International Relations Office.

(2) Permission for activity besides study

Student visa holders are allowed to engage in a part-time job only by applying at the immigration bureau for permission to engage in an activity other than that permitted under their status of residence. The permission remains valid even if you change job. A public employment

security office or co-op can help you find part-time job information.

Application form for permission to engage in activity other than thatWhat to takepermitted under the status of residence previously granted, residencecard, passport, student ID

Hours you can work

Up to 28 hours a week

Up to 8 hours a day during long vacations (summer, winter, and spring vacation)

Jobs you are not allowed to do

Working in the sex or gambling industries is prohibited by law.

(3) Other applications

Contact the immigration bureau directly about other applications.

2. Re-entry to Japan

You can re-enter Japan only with a residence card. Re-entry permission is required if you plan to stay outside of Japan more than a year.

Documents
you needApplication form for re-entry permission, residence card, passport, student ID,
application fee paid by purchasing a revenue stamp: 3,000 yen (for one re-
entry) or 6,000 yen (for multiple re-entries)



3. Residence card

A residence card is issued to a foreign national who intends to stay in Japan for the medium to long term. Follow procedures to register your address at the city hall within 14 days after receiving your residence card. If you find a stamp in your passport saying "在留力一下後日交付," which means your residence card will be issued later, register your address at the city hall within 14 days after your arrival. Do not forget to take your passport. You will get your residence card afterwards.

Caution: Always carry your residence card, even when you go out.

Reapplication: If you have lost your residence card, reapply for it at the immigration bureau within 14 days.

(Get a certificate of reported lost property at any police station and take it when you reapply.)



VII. Returning to Home Country

1. Moving-out procedures

(1) If living in apartment

Let your landlord and real estate agent know about your moving out 1 or 2 months before you actually move out. Clean your room and do not leave anything behind when you move out. They will ask you to pay an extra fee if you notify them late or if your room is not as clean as expected.

.

Make sure you contact all utilities companies including gas, electricity, and water in advance to stop their services, and ensure you have completely paid all of your costs.

(2) If living in dormitory

Notify the International Relations Office at least 2 weeks before you move out.

2. Procedures at city hall

Visit city hall and complete the steps below.

What to take

Residence card, passport, national health insurance card

(1) Submit notification of moving out

(2) Cancel national health insurance

Return your national health insurance card.

3. Closing your bank account

Go to the bank and tell them you need to close your account.

If your utilities fees are withdrawn automatically from your account, make sure you have completed all of your payments before you close it. Scholarship recipients should make sure they receive all their scholarship payments.

What to take

Bank passbook, bank card, residence card

4. Other procedures to be followed

If you have any individual contracts, including for use of the internet, rental goods, or a cell phone, pay all costs and cancel before leaving.

5. Returning your residence card

You have to return your residence card at your airport of departure when you fly back to your home country. After they punch a hole in your card, you can take it to your home country as a souvenir.



VII. Security Trade Control

Japan has made international frameworks and has been controlling international trade in cooperation with other nations in order to prevent the spread of weapons or technology that could be used for military purposes to other nations or terrorists that might endanger the safety of our country and international society.

You must not provide and carry out a possession of the University to outside without permission. If either of the two following cases applies, consult your supervisor(i.e., the academic staff accepting you as a student). And if deemed necessary, implement the procedures prescribed by the Foreign Exchange and Foreign Trade Act and applicable acts and ordinances established by the Government of Japan.

★ In the case where you wish to provide research-related technology information in foreign countries or to non-residents of Japan.

★ In the case where you wish to export (sending to foreign countries or bringing out, etc.) devices or materials used in your research or tangible objects gained from the research to foreign countries. (a copy of a brochure of the Ministry of Economy, Trade and Industry, as below)



Transfer of technology or export of goods that may hinder the maintenance of international peace and security must be checked in advance, avoiding actions of concern. Security export control is an undertaking necessary so that you, your family and friends, your university or research institution, and the people of Japan and the world can live in safety and with peace of mind.